

Why buy at Grand Union?

The golden triangle of regeneration

Brent –
a fast growing borough

Future opportunities at Park Royal

Why invest now?

The St George effect

Perfectly located

Your local area

Placemaking at Grand Union

Residents' facilities

SEGRO V-Park Grand Union Outstanding customer journey

Designed with sustainability in mind

World-class higher education

Modern living

Part of the Berkeley Group



SCAN THE CODE TO FIND OUT MORE ABOUT BRENT, LONDON BOROUGH OF CULTURE



The golden triangle of egeneration

Situated in north west London, this borough boasts unique shops, numerous restaurants, bars and street food venues as well as cultural attractions and the iconic Wembley Stadium. Grand Union is less than 7 miles from the City and West End and well served by public transport network links.

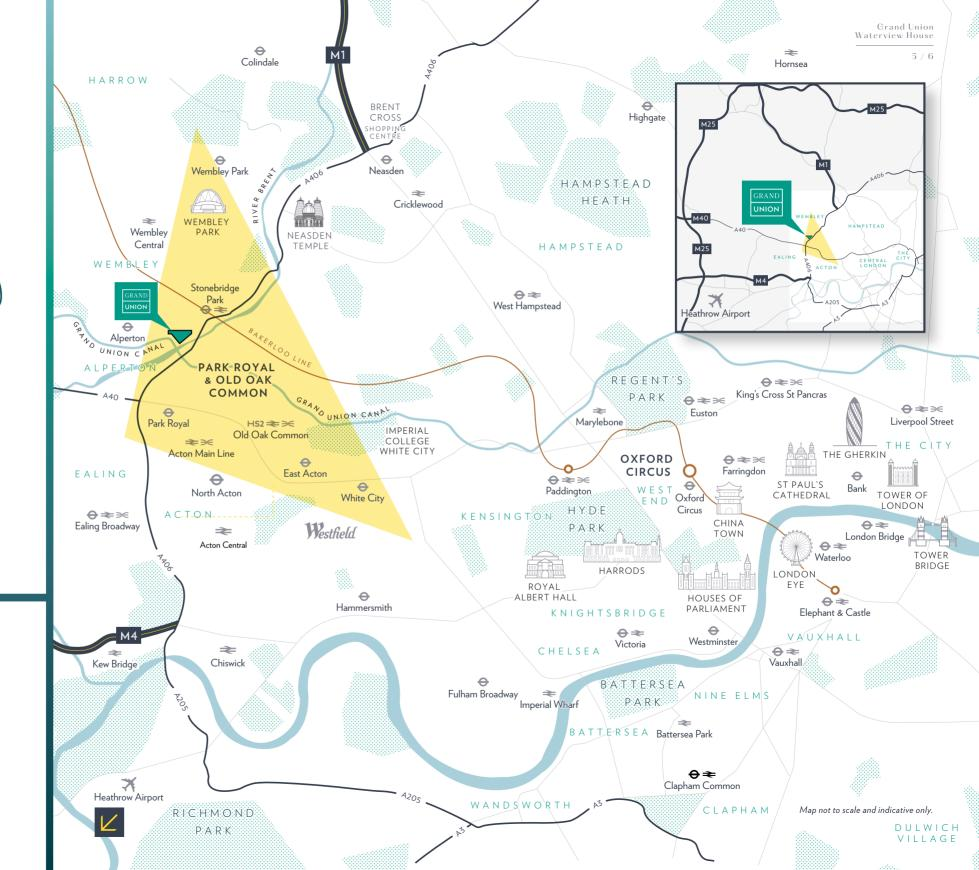
£30bn

BEING INVESTED LOCALLY

THE GOLDEN REGENERATION TRIANGLE



Grand Union lies at the heart of an exciting 'Golden Triangle' of regeneration which is breathing new life into the area with a boom in businesses, jobs and homes with around £30bn being invested into the area.



This London Borough of Brent has a regeneration strategy in place to promote residential growth as well as new employment opportunities which will drive strong demand for rental properties.

There are five major regeneration areas within the borough of Brent; Wembley, Alperton, Burnt Oak/Colindale, Church End and South Kilburn. Between them they will provide over 20,000 new homes, revitalise local communities and drive demand for rental properties within the borough. Strong demand for rented accommodation in Brent has contributed to a steady rental growth of 9% per annum over the last four years, and by 4% over the past year (to Q1 2021).

Source: Savills, CBRE

65%



Designer Outlet

A 'Pop-Up Mall', Wembley

Proportion of privately rented households in Brent, which equates to 41,738 households.

Source: Savills

9.0% Rental growth over past four years in Brent.

Source: CBRE





10.5% RENTAL VALUE GROWTH FORECAST **IN BRENT 2020-24**

AND

HOUSE PRICE GROWTH **FORECAST 2021-24**

+12.6%

MAINSTREAM LONDON CAPITAL **VALUE FORECAST 2021-25**

OUR RESEARCH HAS FOUND THAT **REGENERATION AREAS ACROSS** LONDON CAN SEE A 20% INCREASE IN PREMIUM AGAINST THE LOCAL **SECOND HAND MARKET**

Source: Savills



100



1,700



Over

17,000



335 000 - 375 000 by 2030



96%

Of the schools rated good or outstanding



Wembley Stadium is the largest venue in the UK and only a 9 minute* drive from Grand Union







6.4

Miles from Oxford Circu



LONDON DESIGNER OUTLET WEMBLEY PARK 70 Stores
15 Cafés & Restaurants
9 Screen Cinema


STONEBRIDGE PARK GRAND UNION ALPERTON + **ALPERTON** GRAND UNION CANAL PARK ROYAL O HANGER LANE

On the doorstep of Grand Union, just 6 minutes* drive away is Park Royal, London's largest business park.

Park Royal is the site of London's largest regeneration project[†], and is set to create 65,000 new jobs over the next 30 years.

The programmed arrival of HS2 and Crossrail will create a 'transport super-hub' at Old Oak Common, just under 3 miles away from Grand Union. It is a prime opportunity area as it is set to be one of the best connected places in London.

*Travel times taken from Google Maps. Source: †www.london.gov.uk.



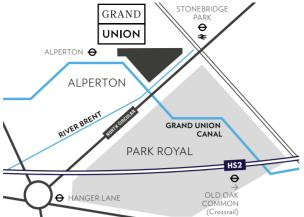


















EMPLOYING WORKERS

CREATING JOBS OVER THE NEXT 30 YEARS

WITH ALL THE BUSINESSES LISTED BELOW BASED AT PARK ROYAL THERE IS A STRONG DEMAND FOR RENTAL ACCOMMODATION WITHIN THE AREA













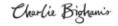






















GROUP

Capital value forecast

Regional house price forecasts	London
2021	2.5%
2022	4.5%
2023	2.0%
2024	2.0%
2025	1.0%
5-years to 2025	12.6%

Source: Savills - Mainstream Residential Property Forecasts 2021

Estimated rental yields

UP TO Manhattan

One bedroom

Two bedroom

4.1% 4.4% 3.9% 3.2% Three bedroom

UP TO

Rental figures supplied by Benham & Reeves, Savills and CBRE

Investment potential

- Regeneration facilitates capital growth
- Off-plan sales with over 3 years to completion
- Cost-effective service charge targeted at £3.75
- Local employment hubs such as Park Royal and the creation of new employment on site will drive investment demand
- Attractive gross rental yields
- Low level of local new build competition
- Improvements to the local area regen attracting more buyers = capital growth
- Wembley is home to a new commercial development, V&V Ealing Road. This will be creative space for entrepreneurs, makers and food traders with the aim of creating a collaborative community



FROM CREATING NEW WAYS OF LIVING TO INTRODUCING NEW FACILITIES, SERVICES AND ATTRACTIONS; REGENERATION CAN COMPLETELY TRANSFORM AN AREA.

This can have a marked impact on property prices, with prices in regeneration zones increasing by 1.5% per annum over and above wider house price growth.

Berkeley property values have grown by an annual average of 13.8%. This compares with the local area average of 8.8%, meaning that each year Berkeley properties are outperforming the wider market by around 5%.

Source: Savills, CBRE. 2020 Berkeley Annual Report

It is fair to say we have seen:


Regeneration



The Berkeley effect



Increased growth and prices



St George has a proven track record of delivering amazing places

Strong established developer with a proven track record of delivering high quality homes since 1976.

Experienced in similar large regeneration projects such as Beaufort Park, Battersea Reach and Imperial Wharf.



6. 3

Perfectly located

GRAND UNION GIVES YOU EASY ACCESS TO EXCELLENT TRANSPORT LINKS.

Stonebridge Park and Alperton stations are a short walk away, offering direct links to the City and West End.



^{*}Journey times are approximate only. Source: Google Maps. **Train times based on an estimated average time. Journey times may be longer on weekends and holidays. Rail services correct at time of print. Source: tfl.gov.uk



₹

RAIL

from Stonebridge Park**

Hampstead Heath

23 minutes

Euston

25 minutes

Watford Junction

27 minutes

Clapham Junction

27 minutes

Stratford

53 minutes





Your local area

Located in Alperton, close to Wembley and with convenient connections, Grand Union is a place to socialise, relax and play.

The new Canalside Piazza offers an energetic community place with cafés, a waterside restaurant and a range of facilities.

With easy transport links to the West End and City, you're never far from the action. Stonebridge Park and Alperton tube stations are just a short walk away, or you can hop on your bike and follow the towpath to Paddington Station in less than half an hour.







Just 19 minutes* from Grand Union, Hammersmith & Fulham is an established, fast-expanding media and technology destination, with an ongoing ten-year regeneration of the wider White City area. This includes the Television Centre, which will form a unique new tech, creative and academic hub in itself. Several blue chip businesses already have their headquarters in Hammersmith, including Virgin, L'Oréal, GE, Walt Disney and Sony.


Whether you're looking for shopping, historic landmarks or green open spaces, it's all within easy reach.

*Travel times taken from Google Maps.





Residents' facilities




















Gated

car park









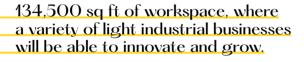






SEGRO V-Park V-Park





St George and SEGRO, a leading owner and developer of warehouse space, have formed a joint venture to bring forward the first urban multi-storey industrial development in the UK.

The pioneering development, known as SEGRO V-Park Grand Union, will provide employment opportunities for the local community and workspace for a variety of light industrial occupiers, ranging from tech start-ups and food and drink distributors to manufacturers and creative studios. It will benefit from shared meeting rooms, breakout areas and wellness spaces, including a roof terrace.

Within SEGRO V-Park Grand Union, the ground and first floors will be utilised to provide over 100 parking spaces, with electric vehicle charging points incorporated. Other sustainability features such as photovoltaic cells and an internal green wall will also help create a better environment for our occupiers and the community.


Above: SEGRO V-Park Grand Union is an innovative and bespoke industrial hub at Grand Union.

Right:

A mixture of light industrial companies will have use of a highly sustainable workspace.







Justomer journey



For over 40 years.
Berkeley has had a proven track record of delivering outstanding quality apartments.
98.5% of our customers would recommend us to their friends.



CUSTOMER SERVICE & AFTERCARE

At St George we know how important it is that you find a home that's perfect for you. So we're on hand to help, right from the start.

In addition to a 10-year LABC building warranty, St George operates a 2-year warranty for fixtures and fitting with our Customer Service team available 24-hours a day.

Your dedicated Customer Service Manager, appointed on exchange, will be by your side during the entire buying process and your 2-year St George warranty, to ensure you have an enjoyable experience.

Our secure online portal, MyHome Plus, will also allow you to view all your documents and information, and a step-by-step guide to the journey.

MyHome Plus is an online service that is designed to help you manage key aspects of your new home at any time from anywhere around the world.

THIS SECTION PROVIDES YOU WITH AN OVERVIEW OF MYHOME PLUS KEY FEATURES TO ENHANCE YOUR CUSTOMER JOURNEY.

1. FILING CABINET

In the filing cabinet section you can access documentation relating to your new home immediately at your own convenience.



2. MEET THE TEAM

Provides an introduction to your dedicated Sales Consultant and Customer Service Manager. You will be able to view their contact details and to contact them directly from the platform.



3. OPTIONS & CHOICES SELECTION

When you buy a home with us, you will have the option to choose some of your home finishes. This will be subject to the development and property building stage but it's a chance to make it feel truly yours. You will be able to see the different options, the selection deadline date and submit your choice in this section. See the "next steps" section for further detail on this.

4. CONSTRUCTION PROGRESS

Under this section, regular updates on the construction of your new property will be provided, keeping you up to date on the progress on site and the local area. Your Customer Service Manager will issue quarterly newsletters and photographs to this section throughout your journey.

NEXT STEPS

- (i) Your Sales Consultant will create your MyHome Plus account at the point of reservation and you will receive an activation link by e-mail to set a password for access.
- (ii) Your Customer Service Manager will invite you in to our Show Apartment to view the interior selections available for the internal finishes of your home. Alternatively, options can be discussed over the telephone and selected via MyHome Plus. Customer Service will need to receive your choices selection by the deadline date, which will be given in advance.



Following the launch of Our Vision 2030 we have set out goals to ensure we continue to provide exceptional service to all of our customers and put them at the heart of our decisions. We'll increasingly be using digitalisation and personalised communications such as MyHome Plus to enhance our customers' experience.

Designed with sustainability in mind

FORECAST NET BIODIVERSITY GAIN

240%

INCLUDES:

6.6 acres

OF AMENITY GRASSLAND

3.3km

6.1 acres

OF LIVING ROOFS

556 NEW TREES








Grand Union' offers 14 acres of open space including landscaped gardens, riverside meadows and riverside walkways. Sustainability is fundamental to Berkeley's ethos. In simple terms, we want to ensure the long-term health, wellbeing and prosperity of people and the planet. We have included a variety of features to reduce environmental impact and make it easier for you to live a healthy, sustainable lifestyle. These include measures to ensure water and energy efficiency where possible, providing sustainable transport options through cycle routes, nearby stations and car charging ports and future-proofing the design of our homes.

We continually set out goals to continue to pioneer net biodiversity within the development industry. We have committed to measurably enhance nature on every new site since 2017 and since the launch of Our Vision 2030 we have increased our goal to deliver a minimum 10% net biodiversity gain on all new developments.

Grand Union will exceed this goal with a targeted 240% net biodiversity gain. Berkeley has also been named Sustainable Housebuilder of the Year for the last two years running.





EXCELLENCE IN EDUCATION AND EASY ACCESS TO LONDON'S TOP UNIVERSITIES

Local to Grand Union there are education opportunities, including OFSTED rated 'excellent' and 'good' primary and secondary schools. The world-renowned King's College London, London School of Economics and Imperial College London are also within close proximity and sit in the top 50 of the World University Rankings.





ua central saint martins

University of Westminster

24 MINUTES

by tube on the Bakerloo line

Central St Martins

41 MINUTES

by tube on the Bakerloo and Central lines

UNIVERSITIES WITHIN THE TOP 50 WORLD UNIVERSITY RANKINGS*

Imperial College London







Imperial College London (White City Campus)

26 MINUTES

by rail from Stonebridge Park and tube on the Central line London School of Economics and Political Science

43 MINUTES

by tube on the Piccadilly line King's College London

44 MINUTES

by tube on the Piccadilly line

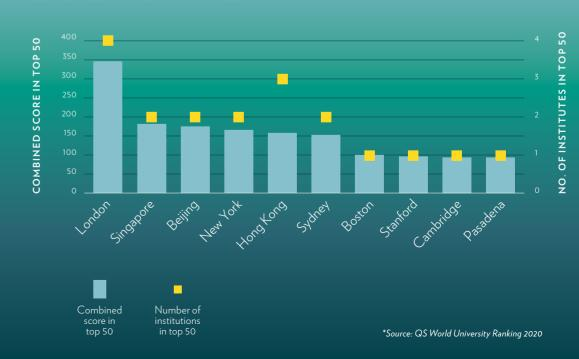
University College London

35 MINUTES

by rail from Stonebridge Park

Travel times based on an estimated average time. Journey times may be longer on weekends and holidays. Rail services correct at the time of print. Source: tfl.gov.uk

QS WORLD UNIVERSITY RANKINGS



Hodern living

Photograph of Beaufort Park, indicative only.







OVER 3,350 NEW HOMES OF THE HIGHEST QUALITY

Residents of the Manhattan, 1, 2 and 3 bedroom apartments will relax and unwind in these contemporary residences amongst 14 acres of open spaces which includes landscaped gardens, meadows and riverside walks.

Enjoy the modern living at Grand Union with fibre broadband, fast and reliable connection provided to make homeworking run smoothly for you.



Computer Generated Images of Grand Union, indicative only.

Breathtaking views





Transforming Tomorrow

At Berkeley Group our passion and purpose is to build quality homes, strengthen communities and improve people's lives. We are innovating, pushing boundaries and taking action to ensure we have a long-term, positive impact that is good for our customers, the communities we touch, our business and the world around us.

We transform underused sites into exceptional places and we're also transforming the way we work; embracing technology and raising standards, as we continue to deliver an outstanding customer experience and create high-quality homes that delight our customers.

Our Vision 2030 is our ten year plan which sets out how we will achieve this.



TRANSFORMING PLACES

Working with local people and partners we create welcoming and connected neighbourhoods where you can be proud to live.



TRANSFORMING LIFESTYLES

Taking action on climate change and giving you ways to live more sustainably. We're building efficient homes that use less energy over their lifetime, with sustainable travel choices on the doorstep.



Creating beautiful places with habitats that help nature to thrive, meaning that every site is left with more nature than when we began.



TRANSFORMING FUTURES

Helping people to reach their potential through apprenticeships and training, and programmes supported by the Berkeley Foundation.









SAY

FOR MORE INFORMATION

Grand Union Marketing Suite

Beresford Avenue Wemblev HAO 1NW

sales@grandunion.uk T 0808 1788 838

GRANDUNION.UK













The information in this document is indicative and is intended to act as a guide only as to the finished product. Accordingly, due to St George's policy of continuous improvement, the finished product may vary from the information provided. These particulars should not be relied upon as statements of fact or representations and applicants must satisfy themselves by inspection or otherwise as to their correctness. This information does not constitute a contract or warranty. Grand Union is a marketing name and will not necessarily form part of the approved postal address. Applicants are advised to contact St George to ascertain the availability of any particular property. X707/05CA/0122.

Purchasing uncompleted properties located outside Hong Kong is complicated and contains risk. You should review all relevant information and documents carefully. If in doubt, please seek independent professional advice before making a purchase decision. Planning permission number: 18/0321. Borough/council issuing permission: London Borough of Brent. Acquiring interest: 999 year leasehold interest from January 2021.

GRANDUNION.UK



